# CREW CALENDAR

# **Overview**

	1.0				1.0		1.0	1.0	1.0			1.0	1.0		1	1.0				-	1.0
			*	*		-	1				*	*					1				
-	1	۰.	-		T		1.		F	•	٠	P.	n -								
-		۰.						F	-	7	-	-			-			_	-	_	
	۰.	٩.	1	-					-	-	-	-									
	۰.	1				4	٠.,				٠	1	1.	-							
-	E	١.					-		-			-	1								- 1
-			-	-			1	P.	1	•		1									
-	-	1		100			-	-					i								-
	-																		Image: Section of the sectio	Image: Section of the sectio	Second state         Second state<

Crew Calendar - general view

New crew duties page called **CREW CALENDAR** has been released. Certain sections are still being developed but the majority of functions are already in place ready to be tested.

In this calendar-like section of CREW, you can schedule crew duties for a selected period of time, for the most part, exactly like in the old Crew Duties page; however, the interface has been changed to correspond more with Crew Panel Timeline page. Right-clicking on a given day opens up a pop-up window with a menu allowing to select an action to do. It is possible to see Activity Details information on duties performed on a particular day, you can Add Simulator, Positioning or Duty. You can also see Changes History or Delete duty. Unlike in the old Crew Duties panel, here **you can add a duty crossing midnight**.

Filter	
iner nembers	
Dev Moda	
201	#I 2
hadian igawa	IE Godget OFF IE Godget Fill IE-Seekahof Hille IE Seeke Caller IE Geleek IE Mantenanon IE GEOURD IE Offer Refinge Seiket Al (Seekthone
monguillen ()	ROLE REDA RELE REAL REAL REAL RATE RETE SUM ROLE ATTO REAL RATE RETE SUM ROLE AND RETE REAL RATE REAL ROLE AND REAL REAL REAL REAL REAL REAL RATE RATE REAL REAL REAL
españ againstere O	-
elositistelo ()	
	NUT BAC

Crew Calendar filter

The **FILTER** is located in the top bar section of the interface, similarly to Crew Panel Timeline view.

It allows filtering crew by:

- Crew members filtering by Crew Names
- Crew labels filtering by labels assigned to Crew
- AOC AOC assigned to the Crew in the Ratings tab of full user profile
- Position types filtering by position types on the aircraft
- Aircraft types filtering by crew ratings
- Aircraft registration filtering by crew assigned to specific aircraft registration in 'Settings' > 'Fleet' > tab 'CREW' in aircraft details
- Aircraft labels filtering by crew assigned to the aircraft with a specific label

You can select more than one crewmember or label.

#### Aircraft registration and Aircraft labels filters

Both abovementioned options are most useful when the grouping in the 3-dot filter is set to 'Aircraft.

Both filtering options are located under the **T**FILTER option at the top of the screen.



Filter by Aircraft tail & label

In order for these options to work, go to 'Settings' > 'Fleet' section, edit aircraft profile and assign labels in the tab 'Basic'.

In the tab 'Crew', assign specific crew members who have ratings on this particular type.

Once it's done, you can start using the abovementioned filters.

**Aircraft Registration** allows filtering by crew assigned to specific aircraft registration in 'Settings' > 'Fleet' > tab 'CREW' in aircraft details.

**Aircraft labels** allows filtering by crew assigned to the aircraft with a specific label. Since this filtering option applies to the crew it means that if the crew member is assigned to another aircraft with a different label, this other aircraft will also appear in Crew Calendar. In the screenshot, Crew are filtered by **G450** label assigned to **GLF4** fleet, but since some crew are also assigned to **F900** and **A319**, these aircraft will also display.

This is especially useful for operators with a larger fleet as the same label can be assigned to more than one aircraft tail hence it is not necessary to select all aircraft registrations in the filter.

From the same **top bar** it is possible to switch between the Crew Calendar and Crew Timeline view, select the time-frame, timezone (old Crew Duties were only available in UTC), switch on or off the draft mode as well as crew requests. **Crew Requests**, just like in the old Crew Duties and Crew Panel

page, appear with the red duty letter code When you right-click on the duty you can either accept or decline the request.

If the **Drafts** toggle is switched to **ON** the unpublished draft is indicated by a pink line at the bottom of the duty squares.

2024/05/05 14:54

13	14	15	16	17	18
х	х	х			
			-	Dra	ft
TR	TR	TR	1		
TRAVE	RES	RES			
R					

Once the draft of the roster is ready, you can publish it by clicking the **PUBLISH** button. This opens up a pop-up window in which you can select the time-frame (by default it is set to 15 days ahead) and crew members for which you want the roster to get published.

Print	×
Select document version:	
<ul> <li>Black &amp; White version can be produced for the time range up to months per single export.</li> <li>The Colour version may be produced for the time range of 1 month per single export.</li> </ul>	3
BLACK & WHITE CO	LOUR

Options in printing Crew Coster

It is also possible to **print** the crew roster.

Click on tion located in the top bar. 'Print' pop-up window will open which will allow you to **save** the roster to **Excel file** in one of the 2 versions:

- Black & white can be produced for the time range up to 3 months per single export
- Colour may be produced for the time range of 1 month per single export

You can save the roster and print it.

#### 3-dot filter

Click 3 dots in top-right corner of the page and Leon will show a several options:

- **Group by** Aircraft: Leon will show crew per an aircraft, based on the assignment of a particular tail (section Fleet, tab CREW > Preferred Crew); Position type: showing Cockpit CPT first, then Cockpit FO, Senior cabin, Cabin, Maintenance, Other ratings and Ground staff.
- Sort by select between 'Know as', 'Surname & Name', 'Name & Surname' and 'Code'.
- Show freelancers crew with the 'Freelancer' checkbox marked in user's full profile.
- Show days off violations switch to 'YES' and if there a case where FTLs have been violated, Leon will show an icon
- Show options Leon will show also flights with the status 'Option'.

# **Assigning Crew**

i.e.	1-0.09	Adam Service (HDR)	- 1
-	1111	NUMBER OF A DESCRIPTION	-1
-	100 (c) h (c) (c)	1007 through not the test time plane ()	
in part of		the same as as in the same gar of	
	Taxan a margare	HOM NOOD DO UN NO TO DOD ANTICO	
1.0	11.41.000 % 13.41.000	near reason and may be seen index gives ()	
-	ramiera	NUM TABLES AND AN AN AN AND AND AND AND AN	
(me	Contrast Sector	Annual Books (1994)	
	(All some lines)	1000 TROOP BOX MAY CR (HO THOM DOT (\$14)	
	Contraction (Sector	and there are in the set of the probability of	
		HOD WANTE AN AN IN THE PLEY LINE	
		and whom on its as an inits (in the	
		when the set was the two parts of the	

Calendar - Assign Crew

**Assigning Crew** to flights is done in a few quick steps. First of all, in **Duties Setup**, duties on aircraft need to be configured, just like in the old Crew Duties page. If this is done and the flights have been added to the schedule, when adding duties on a particular aircraft registration, a pop - up window will appear with duty info on the left and list of available flights on the right. In this window it is possible to select **more than one** crew member to be assigned to the flights with corresponding crew positions as per crew ratings assigned in Crew Profile page.

If a checkbox SEND NOTIFICATIONS is marked, Leon will automatically send **email notifications** to crew, which includes the 'Work Schedule' pdf attached. The **email template** for roster changes notifications is the same as the one for 'Crew Timeline' and can be adjusted in Settings > Email Templates panel.

#### Assigning crew on positions to duties on the aircraft

It is now possible to **assign crew on positions to duties on the aircraft**. When a crew member is assigned to a duty on the aircraft, on a particular position, on a selected day - if a flight will be added on the same day, that crew member will be automatically assign to the flight in a panel OPS.

If flights have already been added (without crew assigned), Leon will show those flights and it will be possible to assigned pilots on selected positions.

In order to do that, first you need to define **duties on the aircraft** in a section Settings > Duties Setup, which has been described in THIS MANUAL CHAPTER.

Once duties on the aircraft have been set up, in Crew Calendar, right-click on a selected day/days and choose the duty on particular aircraft (usually such duties are defined as **D** - **Aircraft registration**, i.e. D-ABCDE).

Thomas Delta	DEL				ACTIVITY DETAILS	
Michael Echo					(shortcut key d)	D - G-LEON
	ECH				ADD SIMULATOR	D - M-LEON
Ethan Wilson	<b>E</b> W/I				ADD POSITIONING	
	EWI				ADD DUTY >	D - SE-GOT
Frank Hill	FRA		x	х	ADD 0011 /	D - D-LEON

-	3-04298	- 14	na tria je	n) -								
ineri	104	-	10100	-	146	111	10.00	land of	2.00	0=	0.00	
	100 (or \$ 100 (or	-	10.07.000		-	-	14.13	1		1140	0.00	
lagrand 1		8000	10-17-0204	-	-	178	1415	1008	$(2,1)^{(n)}$	12.68	0.00	
		1000	10.011.000		-	-			-	2	- # ·	
ter mann bisson	mann b mann	100	1-17-201	-	100	178	100	1008	0.05	-	0 M	
	undition .	1000	10.000		-	-	10.00	1	-	0.00	2.00	
		100	2-17-202	-	-	10	144	1000	0.08	12.88		
-	A	1007	8-17-004		120	-	12.08	100 m	0.00	0.00	200	
	min											
-	- (A) Parent (etc.)											
-												

Assigning crew to flights

The new window which shows is divided in 2 sections (see screenshot on the right):

- **The left-part** showing details such as: an aircraft registration, an airport of crew last duty, default 'From-To' times, date-range, auto roster position (showing a drop-down list with all crew member's ratings), selected crew code & name/surname and a field for assigning more crew and a notes field.
- **The right-part** showing all flights on the selected aircraft, within the selected period of time, as well as 3 positions on which you can assign a crew member: CPT, FO & SP.

Once the duties have been added, you might need to **publish** changes, unless in 'General Settings' it is defined that all added duties should be auto-published.

All added duties 'D' will show in Crew Calendar with the aircraft icon.



In the panel **OPS**, assigned crew will show on previously selected positions.

ACFT		Crew	
ACFT	CPT	FO	SP
D-LEON	DEL	-	-
D-LEON	-	DEL	-
D-LEON	-	DEL	-
D-LEON	-	-	DEL
D-LEON	-	-	DEL
D-LEON	-	-	DEL

It is possible to create drafts and publish them. More information about the process is available here.

# **Duty details**

Last update: 2021/02/13 14:41

Dulty							
Daty	D-DUIDAR		t= 23.68				
Algori	OPEN						
NUB							
Created	3030-01-21	1311-18	dati Depeka	(640)			
Amporal							
			-		nt or this stay		
Adhilles							
Tapena	- 613	400*	A005	604	MOTT	54105	THP NOTES

#### Activity Details

D

Once the crew is assigned to a flight duty/option flight or simulator aircraft icon will appear D

× × icon to appear, 'Show options' option has to In case of **option flight** in order for the be switched to 'YES' in the three-dot filter.

in the calendar. Multiple activities can be assigned on Assigned positioning appears as bus icon one day to a crew member. To see the details of all duties on a particular day, right-click on a given day cell and select Activity Details. This opens up a pop-up window in which all activities including duties assigned, requests and flights are listed.

## Multiple duties in one day



Edit SIM

It is not possible to add several duties in one day. If one duty has been added, right clicking on that same day will show context menu with ADD DUTY & QUICK ADD DUTY greyed out. It is, however, possible to add two or more SIM sessions or positionings in one day.

It is also possible to edit the simulator and positioning. If there are two SIM or positioning duties added in the same day, clicking EDIT will generate context menu allowing to chose the appropriate session.

## **Copying duties**

It is possible to **copy duties** from one user onto the other.

When adding duties for a particular crew member, mark them (you can use <u>Shift</u> or <u>Ctrl</u> keys to mark multiple duties), right-click and select **Copy Duties**. then right-click on the day from which duties should be added and select Paste Duties.

Then right-click on the day from which duties should be added and select **Paste Duties**.


PASTE DUTIES	
ADD POSITIONING	
ADD SIMULATOR	
ADD DUTY	>
QUICK ADD DUTY	>
CHANGES HISTORY	

This functionality **excludes** copying duties <u>on</u> the aircraft and will not work if new duty is **overlapping** existing duty.

#### **Cloning duties using resize feature**

It is possible to clone duties in Crew Calendar by simply resizing the selected duty.

In order to do that, simply left-click on the duty until you see the 'resize' icon. Still holding the left key of the mouse, move it to the left/right and cover the calendar tiles to which the duty should be cloned. Once the mouse button is released the duty should clone to marked calendar tiles.



If the cloned duty overlaps already-existing duty, this duty will be overwritten with the new duty.

This feature works both in draft mode as well as in the actual mode.

#### Grouping crew by aircraft

Grouping crew by the aircraft is possible (apart from grouping by a position type).

In a section **Fleet**, edit an aircraft profile, go to a tab **Crew** and in a field **Preferred crew** choose crew members who have ratings on this particular type and can be assign to it.

Cockpit*	2
Cabin*	1
Rest Facility	None 🗘
Preferred crew	- FRA Frank Hill BGA Beth Gabbons BAR Aaron Bartoli JJO Jacob Johnson AGA Adam Garcia

The selected crew members will show in 'Crew Calendar' panel, if in 3-dot filter grouping is switched

#### to by Aircraft.

# TIMELINE	28 days Feb 1 -	28, 202	1 *		÷	- TODA'
		01	02	03	04	05
B-ARTI						
PANT		01	02	03	04	05
Adam Garcia	AGA 🔴					
Aaron Bartoli	BAR 🔴					
Beth Gabbons	BGA 🔴					
Frank Hill ADMIN	FRA 🔴					
Jacob Johnson	JJO 🔴					

# **FTL Violations**



#### Day\_Off\_Violation

It is possible to view **Days off violations** as well as other **FTL violations** in the Crew Calendar section.

You can enable **Days off violations** in the 3-dot icon located in the top-right corner.

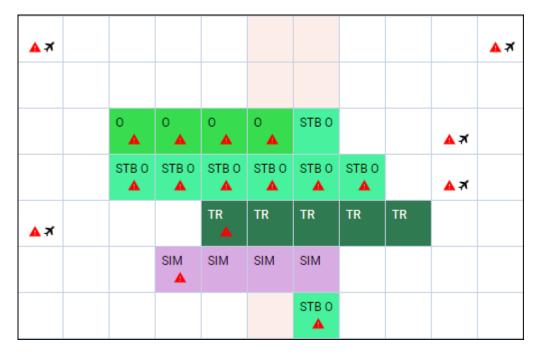
Sort by	
Known as	\$
Show Freelancers	
Yes No	

The Days off violation is indicated by the red exclamation mark  $^{lacksymbol{A}}$ 

Hovering the mouse over the mark will trigger a tooltip with the details regarding the violation.

Days off violations: 4 weeks - 7 days required / 0 accumulated. 1 month - 2 days required / 0 accumulated

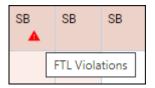
Leon will show a warning icon for any **FTL Violation** (not only Days Off violation). The warning will get displayed with the icon and will appear only on the day with the duty/flight assigned.



When hovering the mouse over the FTL violation icon, Leon will show a little tooltip with the information



FTL details in Crew Calendar panel



Right-click with the mouse and on the list of options there will be FTL violations icon as well (next to FTL DETAILS section), to highlight the warning.

ACTIVITY DETAILS (shortcut key d)
ADD SIMULATOR
ADD POSITIONING
DELETE FROM DUTY
EDIT DUTY
ADD DUTY
QUICK ADD DUTY
ADD HOTEL
FTL DETAILS
CHANGES HISTORY

After clicking FTL DETAILS, Leon will show details of the most important FTL regulations monitored by the application.

# **Dots in Drafts**

We have added an option of showing **dots in drafts** (showing the information about the state of crew

currency & endorsements). Once the drafts are switched to '**ON**' Drafts: **ON** OFF dots will still be available.

15 days         Feb 1 - 15, 2021 ▼         ← TODAY → UTC         ♥ UTC         ♥ UBLISH														
	Feb 2021													
	01	02	03	04	05	06	07	08	09	10	11	12	13	
наа 😑										D	D	D	D	D
ROD 😑	D	D	D	D	D	XR	XR	XR	D	D				
PLC 🔴									D	D	D	D	D	D
SIK 🔴	D	D	D	D	D	D	D	D	D					
LUB 🔴														

Hover the mouse over the dot to view details.

90 days currency (3 take-offs and land	lings)
BE40:Beechjet (days left to expire) Accumulated: 30 take-offs, 30 landings Last day: 18-02-2021	63
90 Endorsements days to expire	
VISA > RU Last day: 20-09-2021	276
FCL - Flight Crew Licence Last day: 01-12-2021	348

# Options

Leon will now show in Crew Calendar flights with the status **Option**. It is possible to turn it on in 3-dot filter.

Sort by	
Known as	\$
Show Freelancers	
Show days off violations Yes No	
Show options Yes No	

Displaying options in the Crew Calendar will not be any different to confirmed flights, but if you rightclick with the mouse and select 'Activity details', Leon will show an indication, that the flight has a status 'Option'.

Activities							
Flight No	STD	ADEP	ADES	STA	ACFT	SALES	TRIP NOTES
1324 (Option)	12:00	EPWA	LEMD	14:00	B-ARTI	-	-

From: https://wiki.leonsoftware.com/ - Leonsoftware Wiki

Permanent link: https://wiki.leonsoftware.com/leon/crew-calendar?rev=1613227319



Last update: 2021/02/13 14:41