

Adding new flights, repositionings and office duties - release 3.27 update

Adding new flights, positionings and office duties needs to be done from separate sections.

Menu bar

1st thing which has changed is the **Menu bar** for section Flights.

When you hover the mouse over, you will see that **New** has replaced **New flight** and it expands into 3 <u>separate pages</u> (see screenshot on the right).

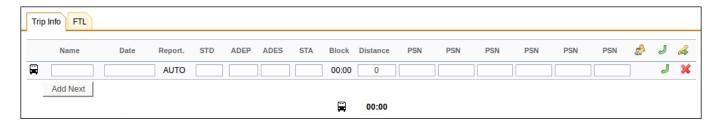
New flight



In this section you can add **ONLY** flights. Positionings and office duties need to be added from separate sections (see below). The rest of this section remains unchanged.

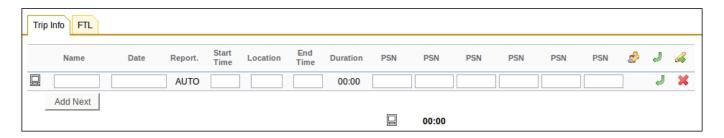
New positioning

Use this section to add a new positioning duty/duties. A new positioning duty will **NOT** be included into the trip. Tabs such as: Sales, JL and CAM are not available to be used on this screen (the same applies to office duties). The only available flight-position in both positionings and office duties are **PSN**.




New office

This section should be used to add a new office duty.



In the section Flights List crew assigned to either positioning or office duty appear with appropriate icons: \blacksquare or \blacksquare

If more than 1 crew is assigned, they will be separated by commas.



From:

https://wiki.leonsoftware.com/ - Leonsoftware Wiki

Permanent link:

https://wiki.leonsoftware.com/updates/adding-new-flights-positionings-and-office-duties-has-changed?rev=1444641296

Last update: 2016/08/30 13:06

